

Mid Range Basketball

Game Assembly Manual



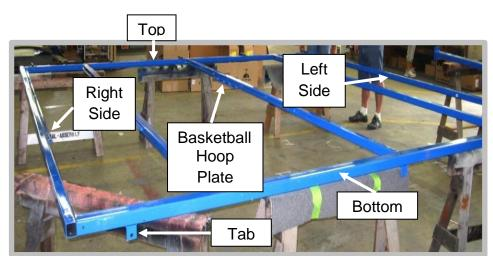


©2013 Bob's Space Racers, Inc. 427 15th Street Daytona Beach, Florida 32117 Tel: (386) 677-0761 Fax: (386) 677-0794 Tools Needed:


- Ratchet and $\frac{1}{4}$,7/16", $\frac{1}{2}$ " and 9/16" Socket
- 1⁄4",7/16", 1⁄2" and 9/16" Open end wrench
- Box cutter (for opening packaging)

Assembly Process:

- 1. Start by taking the parts off the pallet and group them together by type (example: side rails, basket ball nets, ect.).
- 2. We will start by assembling the back frame first.
- 3. Install left, right, and center support bars into the bottom support bar as shown in Fig. 1.










Fig. 2





3. Top Note: Some are th neede *Use on Bo

 Start by building the back frame assembly as shown in Fig. 1.
 Note: Tabs & Basketball Hoop

Plates face down.

- 2. Match numbers to assemble. Black numbers on bottom, and White numbers on top.
- *Install all bolts and nuts to all "through hole" sections.

Some metal support brackets are threaded, so just the bolt is needed.


*Use Grease that is supplied on Bolts & Nuts before tightening.







4. Install sides and back support bars as shown.







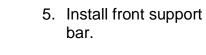










Fig. 7

6. Install vertical support bars.

7. Install Basketball hoops.




Flag Pole













8. Install Sign.

9. Install Flag Poles.

> Note: When installing flags, make sure the R-Key is placed through the hole.

10. Install Light bars.

MODEL VIEW



CALLING FOR SERVICE

1. When calling for service, please check the service manual first. Many times the answer to your problem has been addressed in this documentation.

2. Please make sure you have the serial number of the game ready when you call.

3. If this is a repeat call, please tell the service technician that you have made a previous call regarding this problem. This way we will be able to retrieve the history on your game allowing us to serve you better and save you time.

4. Please retain proof of purchase for your product. This might be requested for warranty repairs.

5. Please call from the game if possible since we might need you to check certain things on the game while we are on the telephone with you.

IF YOU HAVE ANY QUESTIONS OR COMMENTS, PLEASE CALL OUR SERVICE DEPARTMENT AT

(386) 677-0761

(MONDAY – FRIDAY, 8:30AM – 5:00PM EST, EXCLUDING HOLIDAYS) (or) EMAIL QUESTIONS TO: Tech@BobsSpaceRacers.com (or) VISIT THE "CUSTOMER SUPPORT" SECTION ON OUR WEBSITE:

WWW.BOBSSPACERACERS.COM

REVISION INFORMATION

Revision Letter	Revision Date	Description of Revision Changes
A	08-22-12	 First draft document: No changes as of this date